

MONTHLY MEMBERSHIP PROGRESS REPORT

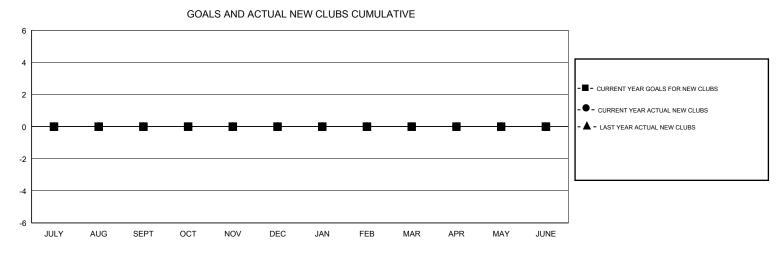
District 11 E2

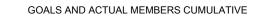
Results as of: 10/31/2014

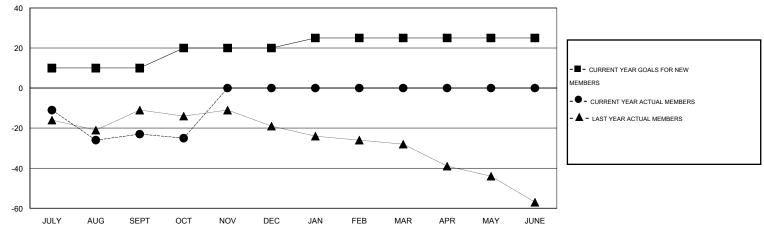
GMT: THOMAS MATNEY

LOCATION MICHIGAN

GMT: THOMAS MATNEY		LOCATIC	LOCATION MICHIGAN							
		Clubs			Members					
	RESU	TS FOR 2014-2015		RESULTS FOR 2014-2015						
QUARTER	NEW CLUB GOAL	NEW CLUBS	DROPPED CLUBS	NET GAIN/LOSS	QUARTER	NEW MEMBER GOAL	CHARTER AND NEW MEMBERS ADDED	DROPPED MEMBERS	NET GAIN/LOSS	
JULY/AUG/SEPT	0 0	0 0	1 0	-1 0	JULY/AUG/SEPT	10 10	18 6	41 8	-23 -2	
JAN/FEB/MAR APR/MAY/JUNE	0 0	0 0	0 0	0	JAN/FEB/MAR APR/MAY/JUNE	5 0	0 0	0 0	0 0	







DROPPED CLUBS: 1		15 CLUBS OF 37 ADDED 1 OR MORE	GENDER DISTRIBUTION		
		NEW MEMBERS	MALE FEMALE	837 (76.09%) 263 (23.91%)	
DROPPED MEMBERS			FEMALE	203 (23.3170)	
DECEASED	5	CLICK HERE FOR HEALTH	FAMILY UNIT MEMBERS		153
CLUB CANCELLED 0 OTHER 44		ASSESSMENT DATA	HEAD OF HOUSEHOLD		76
TOTAL	49		NON-HEAD OF HOUSEHOLD		